Adjustable Frame & Grate

>> Exclusively for SquareMax[™] Floor Sinks



Unique Solution

Adjust height and correct for a level grate quickly and easily

No more breaking up concrete to replace a tilted fixture!

Perfect for retrofit/repair or in remodel applications, where tile or other flooring is added

Easy to Install

Installs in place of standard PVC grates in SquareMax fixtures that are too low, or tilted

Leveling screws adjust easily to provide a perfect finish




Eliminate low or tilted fixtures

www.siouxchief.com



TAKE THE FIELD.

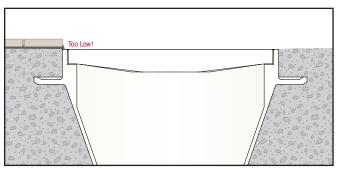


Remove the existing strainer (if present). Install screws (provided) into bottom of adjustable frame

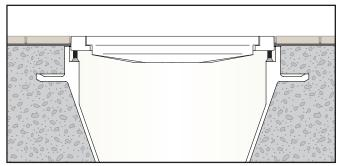


Adjust screws for level and install grate Caulk the gap for a perfect finish

Perfect when adding tile or other flooring



Even when fixture is installed flush/level with slab, adding tile or other flooring later can leave the grate too low, creating a trip hazard.



Install the adjustable frame and level with the new/added flooring. The separate frame allows the grate to be removed and replaced as needed.





>>> Buying Information

ITEM NO.	DESCRIPTION	MIN. QTY.	CASE QTY.
TUB DRAIN KIT			
861-5AR	Adjustable Frame & Grate for SquareMax - Full grate with leveling frame, 1/bag	1	10
861-51AR	Adjustable Frame & Grate for SquareMax - Open-half grate with leveling frame, 1/bag	1	10

www.siouxchief.com

14940 Thunderbird Road Kansas City, MO 64147 P 1.800.821.3944 F 1.800.758.5950

